## KONECRANES® Lifting Businesses®

yourKONECRANES.com customer portal






# Quick and easy access to maintenance information

Usage data, maintenance data and asset details are linked in the customer portal, giving a transparent view of events and activities over any selected time interval. Aggregated data can be viewed, analyzed and shared quickly, for a single asset or an entire fleet.

yourKONECRANES has been awarded ISO/IEC 27001:2013 certification for information security management. The ISO/IEC 27001 certificate demonstrates a commitment to proactively manage the information security of Konecranes digital services and ensure compliance with legal and customer requirements.




### Overview




# Optimize your maintenance activities

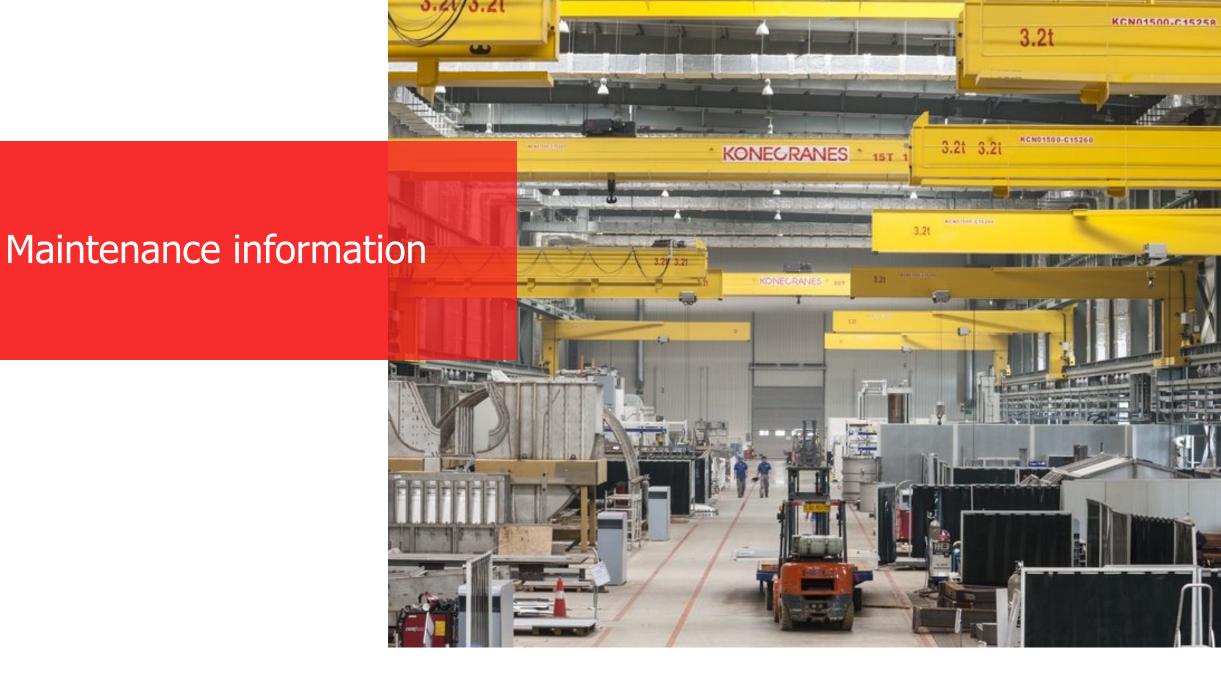
- The information you need to help make informed maintenance decisions.
- Quick access to your service data including findings and recommendations.
- Findings are identified by color to quickly indicate a safety risk, production risk, undetermined condition or improvement opportunity.



# TRUCONNECT data gives you insights into crane usage and condition

- Remote Monitoring data along with your inspection and maintenance data gives you a comprehensive view of equipment maintenance needs and performance.
- Analyzing and identifying anomalies, patterns and trends in TRUCONNECT data helps you make informed maintenance decisions and prioritize actions.

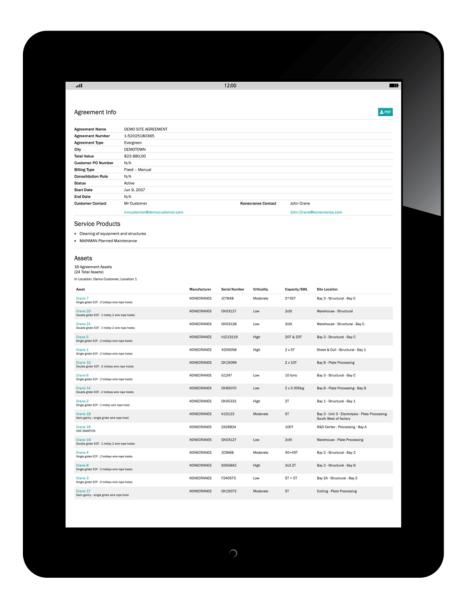




### Service agreements

#### **Information includes:**

- All the assets included in your agreement.
- Total number of assets Konecranes has serviced – both those in your agreement
- Intervals and frequency of service
- Service products included in your agreement
- Timing of service products for each asset in a monthly calendar view

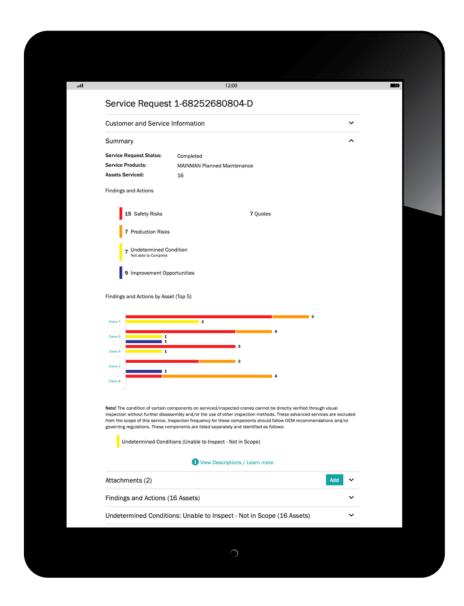




### Service Review

After a service visit you can check your Service Review for information:

- Summary of findings and actions including safety and production risks, undetermined conditions and improvement opportunities.
- Comprehensive service information for each serviced asset including technician's notes and photos if applicable.
- Quotes can be attached if needed.
- You can download or share the service report via email.





### **Business Review**

An annual Business Review gives you an overview of service activities and their impact:

- Summary of all service activities over the selected timeframe.
- Risk trends to help you identify the most outstanding assets in terms of risks.
- TRUCONNECT alerts and usage to help you identify specific issues.
- Trends by service product help you see the impact of different activities.
- Spend by asset can highlight equipment that may require more attention.
- Costs that are not in your agreement.

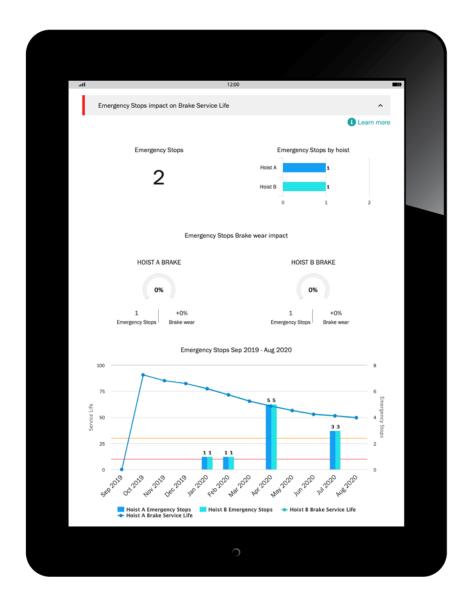


Remote Monitoring data

### Remote Monitoring

### TRUCONNECT Remote Monitoring data on yourKONECRANES includes:

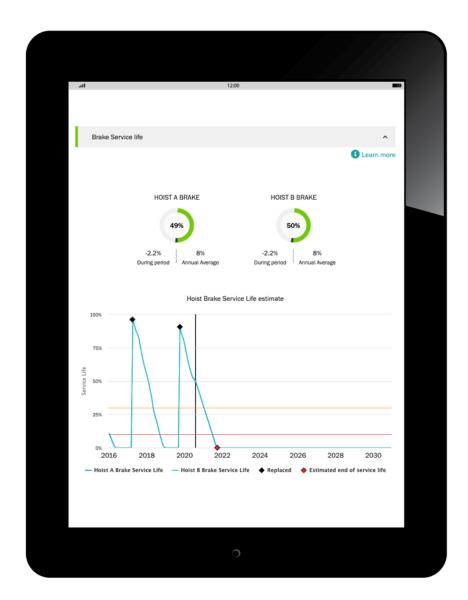
- Safety-related occurrences, such as brake service life, over-temperatures, attempted overloads and emergency stops
- Pareto analysis of critical alerts and faults
- Operating statistics, such as load spectrum, monitoring of hoist jogging, overloads, emergency stops, work cycles and running hours
- Estimates of remaining Design Working Period (DWP) of selected components, such as the hoist, hoist brake, contactors and trolley.



### **Brake Monitoring**

#### TRUCONNECT Brake Monitoring data includes:

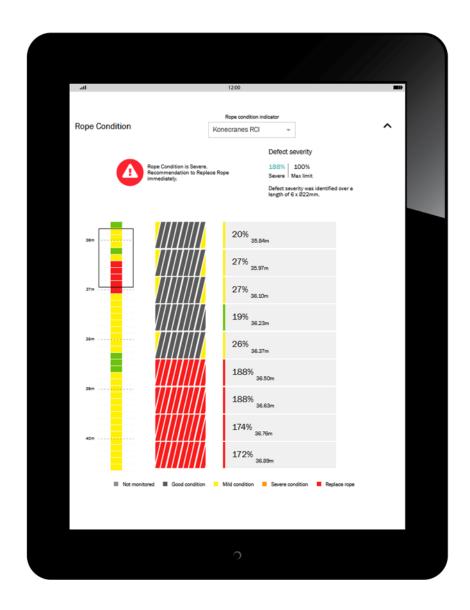
- Visibility into current brake condition, estimates of remaining service life and brake faults.
- Indirect measurement of brake air gap status and friction material wear.
- Alerts of electrical faults.
- Alerts of mechanical faults.



### Wire Rope Monitoring

### TRUCONNECT Wire Rope Monitoring data shows:

- Condition of the wire rope as the number of broken wires in certain sections of the rope and by a measurement of the severity of a defect in a segment of rope.
- Trend displays give you an aggregated view of rope condition over time. This information helps estimate the remaining wire rope lifetime and can aid in maintenance planning.



### Inspection data

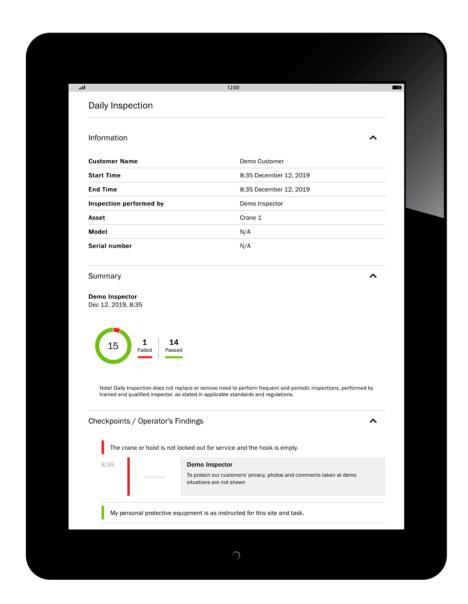




# CheckApp for Daily Inspections

#### CheckApp information includes:

- Daily inspection details—revealing who performed the inspection, when it was performed, and what deficiencies were reported.
- A detailed summary for the selected timeframe that makes it easy to identify assets and/or practices that need attention.
- The pass/fail rate by checkpoint—this gives you a good view of asset or safety procedure issues.
- Complete, detailed, up-to-date records for auditing needs.





# Slings and Accessories Inspection

The Slings and Accessories Inspection information includes:

- A list of devices with all relevant information including type, serial number, manufacturer and more.
- An archive of inspection data to help you keep track of inventory and inspection status, execute audits and plan for replacements.
- Downloadable reports for regulatory requirements to help you stay compliant.

